CAROLINA LOGISTICS PARK ±-40,237 SF AVAILABLE 12004-SUITE M CAROLINA LOGISTICS DRIVE | PINEVILLE, NC 28134



- End unit with prime visibility on Downs Road
- Located within Carolina Logistics Park, a <u>+</u>4 million SF industrial park consisting of Class A distribution and manufacturing space
- Zoning General Industrial (GI)
- The park features state of the art building aesthetics and characteristics, a prime distribution location and access to an established workforce and amenities
- ESFR sprinkler system
- 32' clear height
- Excellent location in Southwest Charlotte, in close proximity to I-77, I-485, Charlotte Douglas International Airport and CBD

Developed and managed by Beacon Partners, the largest single-entity owner of industrial space in Charlotte, providing maximum flexibility and service to customers.

TIM ROBERTSON

704.926.1405 (d) | 704.654.9880 (m) tim.robertson@beacondevelopment.com



CAROLINA LOGISTICS PARK

LOCATION 12004-M Carolina Logistics Dr.

Pineville, NC 28134

COUNTY Mecklenburg

AVAILABLE SF ±40,237 SF

OFFICE SF ±2,859 SF

ZONING G-I

CLEAR HEIGHT 32'

FIRE PROTECTION ESFR

POWER Electric capacity 400 amps at

277/480v

LOADING (1) 9' x 10' dock high door

(3) 9' x 10' dock high doors with 40,000 lb pit leveler

(1) 14' x 16' drive-in door

COLUMN SPACING 52'-6" wide x 50' deep

typical with 60' speed bay

CONSTRUCTION Walls: Tilt concrete

Floors: 6" floor slab

Structure: Class A joist/girder system

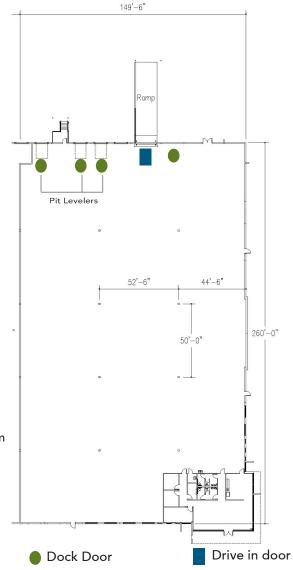
Roof: 60 mil PVC membrane

UTILITIES Water: CMUD

Sewer: CMUD

Power: Electricities

Gas: Piedmont Natural Gas







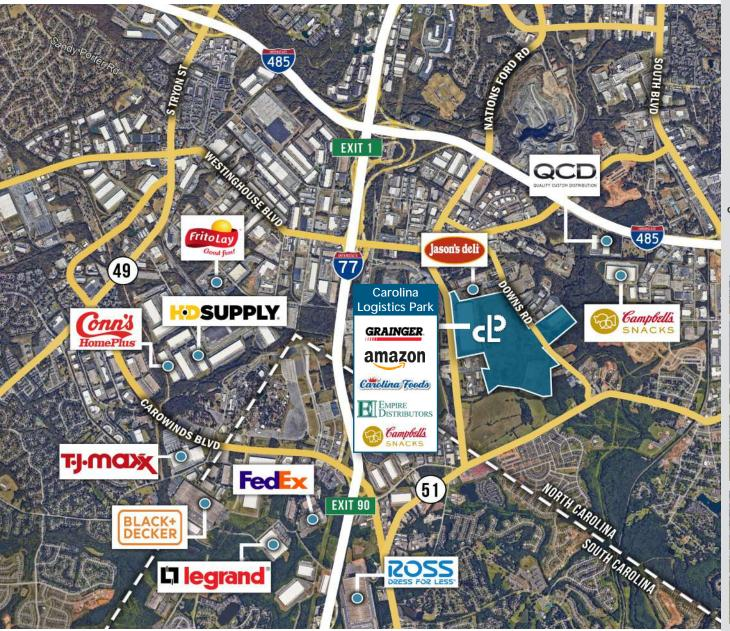


CP CAROLINA LOGISTICS PARK



TIM ROBERTSON []]]

C CAROLINA LOGISTICS PARK

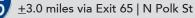




±1.0 mile via Exit 1A | Westinghouse Blvd ±1.0 mile via Exit 90| Carowinds Blvd



±1.0 mile via Exit 67





±11.5 miles via Exit 38



±10.0 miles



<u>+</u>11.0 miles







